COMPASS



2023 RealTrends America's Best Real Estate Professionals

AMERICA'S BEST Top 1.5% of Realtors Nationwide



PAUL ZWEBEN Lic. Assoc. R.E. Broker

DIRECT: 917.207.7012 paul.zweben@compass.com



CAROLYN ZWEBEN


Lic. Assoc. R.E. Broker

DIRECT: 212.769.6537 carolyn.zweben@compass.com

Featured Listings by The Zweben Team

Joe and Jane,

It would be our honor to feature your home and get incredible results. Contact us today to discuss.





34 WEST 89TH STREET

6 beds | 7 full 2 half baths | Listed for \$6,999,999






194 RIVERSIDE DRIVE #4B

2 beds | 2 baths | Listed for \$1,650,000

www.zwebenteam.com

MARKET REPORT OCTOBER 2024





Prepared Especially for Joe and Jane Smith

UPPER WEST SIDE



Lower Mortgage Rates, More Listings: A Brighter Future for NYC Real Estate

As we wrap up the year with our final quarterly report, the winds of change are blowing through the New York housing market. With both inflation and labor cooling off, the Federal Reserve has begun a cycle of interest-rate cuts that are expected to continue through next year, reversing the trend that has constrained our real estate market since 2022. As mortgage rates dip and new listings start to rise, a StreetEasy analysis has declared that "the worst times are behind us for NYC home buyers."



Looking Ahead

What can we expect for the rest of the year and into 2025? While we are not in the predictions business (our crystal ball is in the shop), and truly anything can happen, we're on track for a gradual return to a healthier housing market barring any unforeseen events. This means more options for first-time buyers and anyone looking to upgrade, right-size, or get a change of scenery. Even for cash buyers who are less sensitive to rates, this is a welcome development.

Your Real Estate Journey

As always, your real estate decisions are deeply personal and go beyond just numbers. When you have questions or feel ready to make a move, we're here to help you make thoughtful choices that are strategic for your finances and empowering for your desired lifestyle. Reach out and let's schedule a private consultation to discuss your unique situation and goals.

Subscribe To The Zweben Team Newsletter

Experience a monthly dose of handpicked content from The Zweben Team, showcasing exclusive property listings, market updates and a little foodie fun.



UPPER WEST SIDE

Monthly Comparison · June 1st, 2024 through August 31st, 2024

This market report was created especially for you because we feel you deserve to know what's happening in the Upper West Side community and have access to agents with experience, knowledge and resources to get exceptional results for you.

CONDOS (0) Median Asking Price Total Sales Median Sales Price New Listings Median Days on Market \$2,682,500 492 67 \$1,400,000 91 August August August 527 \$2,495,000 \$2,585,000 105 90 \$1,675,000 \$1,630,783 **78** July CO-OPS (0)

Median Sales Price

\$935,000

\$999,000

\$945,000

Median Days on Market

98

August

56

MEDIAN SALES PRICE TREND

101

August

121

109

Median Asking Price

\$999.999

\$1,175,000 \$1,112,000

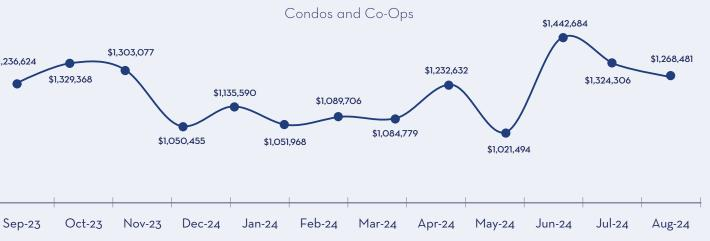
New Listings

518

August

624

578



Paul Zweben and Compass Real Estate are not in any way affiliated with Upper West Side's Home Owners Association, nor is this in any way an afficial advertisement or publication of Upper West Side. ©2024 All rights reserved. Listings and sales may not be those of Compass Real Estate. This market report is not intended to salicit properties already listed for sale nor intended to cause a breach of an existing agency relationship. This data is provided as an informational resource only. This representation is based on sales and data reported by multiple brokers/agents to Streeteasy between June 1st, 2024 through August 31st, 2024. E&OE covered. This market report is not intended to solicit properties already listed for sale nor intended to cause a breach of an existing agency relationship.